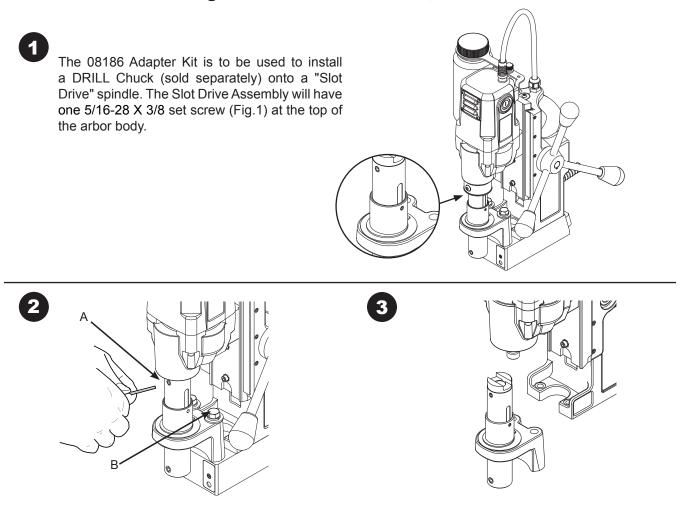
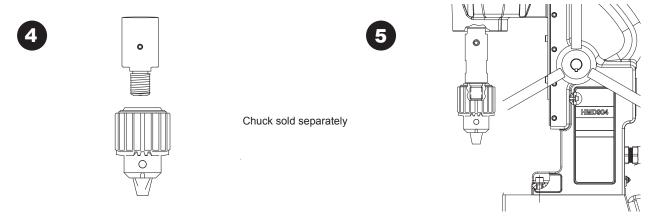
08186 SPINDLE ADAPTER KIT

For use on Hougen Drill Models HMD904, HMD905 & HMD927



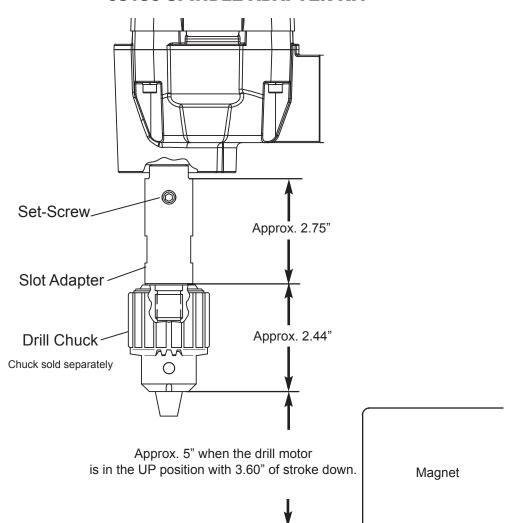
Loosen the set screw (A) from the top of the Arbor Body and the Front Support Bracket Bolts (B) from the front of the Magnet. Once these are removed the Arbor Body Assembly can be removed from the Drill Assembly.

(For models with coolant bottle assembly: Remove button head screw first on the coolant inducer, then remove set screw A)



Thread the 3-Jaw Chuck onto the Spindle Adapter until tight. Now slide the complete assembly up onto the Slot Spindle at the bottom of the motor. While pushing up on the Spindle Adapter / Chuck Assembly, turn the set screw in at the top of the Adapter until tight; as shown in Fig. 5.

08186 SPINDLE ADAPTER KIT





Hougen Manufacturing, Inc.
P.O. Box 2005 • Flint, MI 48501-2005
3001 Hougen Drive • Swartz Creek, MI 48473
Phone (810) 635-7111 • Fax (810) 635-8277
www.hougen.com • info@hougen.com
© 2014 Hougen Manufacturing, Inc.